

PORTABLE ELECTRIC CAPSTAN WINCH





LIBERTY® SERIES

PORTABLE CAPSTAN WINCH W/ INTEGRAL SWIVEL BASE

Quiet Performance and Long Life at Any Angle

The Thern Liberty[®] Series capstan winch delivers portable strength and performance. More importantly, quiet operation enhances team communication for increased productivity. A powder-coat finish and corrosion-resistant components ensure dependable operation for many years. The swivel base allows operation at almost any angle—especially when paired with the optional hitch mount. Position your truck once, rotate the winch (15° increments) to align the load, and lock it down. It's perfect for energy sector tasks in remote locations, including pole setting, stringing lines, maintaining wind turbines, and erecting cell towers.

Engineered Drum Design

- Keeps load line from moving during operation, enhancing productivity
- Nickel-plated steel construction for optimum performance and durability
- Premium Motor with Handle
- Premium motor offers quiet operation (80 dBA)* enhancing clear communication between operators
- Durable powder-coat finish resists contamination for increased reliability
- Maintenance-free. permanently lubricated, planetary gearbox for smooth operation and long life
- UL-Recognized motor

Foot Switch Control

- Foot switch-controlled operation delivers productivity and safety
- IP65, NEMA 4-rated sealed foot switch allows outdoor use
- Painted, cast-iron construction and anti-skid feet promote durability and stability for outdoor applications • Adjustable rotation in 15° increments to align loads and
- 10-foot cord and twist-lock plua desian avoids untimely power disruption, increasing productivity

- Integral Rope Keep
- Spring-loaded rope keep helps prevent accidental removal of hand line from drum
- Corrosion-resistant components improve durability
- Rope keep bar serves as a carrying handle

1 Thereas

Integral Rope

Rope lock prevents

components ensure

Adjustable rope lock

angles and operator

durability and smooth

unintentional

anodized

heights

lowering of load

Nickel-plated and

handling of load.

accommodates

various line exit

Product Shown:

3CP1S-AFS

PERFORMANCE

| | IMPERIAL | | | | | | | | |
|-----------|---------------------|-------------------------------------|-----------------------------------|--------------------------|--------------------------|----------------|--|----------------------|---------------|
| Series | Maximum Capacity | Rope Diameter Range** | Maximum Line Speed Range*** | Rated Current Draw | Input Voltage | Ship Weight | Ambient Operating Temperature Range | Duty Cycle | Mount Type |
| 3CP1M-AFS | 1,000 lbs | 1⁄2–3⁄4 in | 35–50 fpm | 15 amp | 115V/1 Phase /50-60Hz | 64 lbs | -4 °F- +105 °F | 20 mins full load | Fixed |
| 3CP1S-AFS | 1,000 lbs | ¹ ⁄2– ³ ⁄4 in | 35–50 fpm | 15 amp | 115V/1 Phase /50-60Hz | 76 lbs | -4 °F- +105 °F | 20 mins full load | Swivel |
| 3CP2S-AFS | 2,000 lbs | 1⁄2–3⁄4 in | 13–20 fpm | 15 amp | 115V/1 Phase /50-60Hz | 84 lbs | -4 °F- +105 °F | 20 mins full load | Swivel |

| METRIC | | | | ETRIC | | | | | |
|-----------|---------------------|-----------------------------|-----------------------------------|--------------------------|-------------------------|----------------|--|----------------------|---------------|
| Series | Maximum Capacity | Rope Diameter Range** | Maximum Line Speed Range*** | Rated Current Draw | Input Voltage | Ship Weight | Ambient Operating Temperature Range | Duty Cycle | Mount Type |
| 3CP1M-AFS | 450 kg | 13–19 mm | 11–15 mpm | 15 amp | 115V/1 Phase 50-60Hz | 29 kg | -20°C- +40°C | 20 mins full load | Fixed |
| 3CP1S-AFS | 450 kg | 13–19 mm | 11–15 mpm | 15 amp | 115V/1 Phase 50-60Hz | 34 kg | -20°C- +40°C | 20 mins full load | Swivel |
| 3CP2S-AFS | 900 kg | 13–19 mm | 4–6 mpm | 15 amp | 115V/1 Phase 50-60Hz | 38 kg | -20°C- +40°C | 20 mins full load | Swivel |

* Thern's 3CP1M-AFS winch has a maximum noise level of 80 dBA, averaging 10 dBA less than the competition, when measured at a *** Load dependent. distance of approximately three feet under similar conditions.

Motor Safety Features

- Over-temperature light indicates high temperatures caused by overcurrent or environmental factors
- Integrated breaker automatically provides overload protection to extend life of equipment

NOTICE: These products are not for lifting people or things over people.

Refer to technical pages for detailed performance information.

Optional heavy-duty fixed mount frame

Lock Option Available

lock securely with swivel stop

provides portability

durability

security

Half-inch, Grade 5 mounting hardware enhances

Durable Swivel Frame with Integral

• Lightweight, engineered design and steel construction

• Powder-coated steel finish resists wear and promotes



** Synthetic rope only. Available for purchase through Thern.

OPTIONS & ACCESSORIES BERTY[®] SERIES PORTABLE CAPSTAN WINCHES





Libery Capstan Hitch Mounts - sold separately

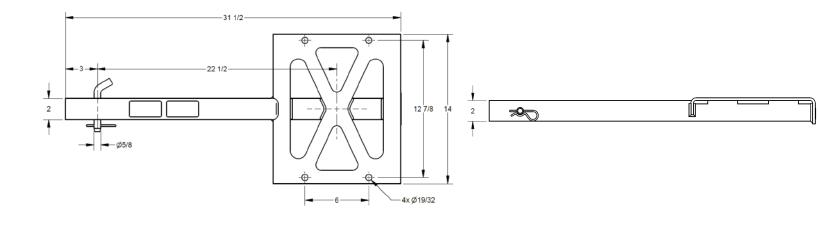
Model 3CP1S-HM

- Compatable with 3CP1S-AFS 1,000 pound capacity Liberty Capstan winch only
- Heavy-duty (ASTM-grade steel) construction
- For use on vehicles with 2-inch hitch receiver
- Hitch mount includes standard receiver clevis and cotter pins
- Red powder-coat finish • Weighs approximately 26 pounds for easy
- handling

Model 3CP2S-HM

- Compatable with both 3CP1S-AFS 1,000 pound capacity and 3CP2S-AFS 2,000 pound capacity Liberty Capstan winches • Heavy-duty
- (ASTM-grade steel) construction
- For use on vehicles with
- $2\frac{1}{2}$ -inch hitch receiver • Hitch includes standard receiver clevis and
- cotter pins
- Red powder-coat finish • Weighs approximately 45 pounds for easy handling

Model 3CP1S-HM*

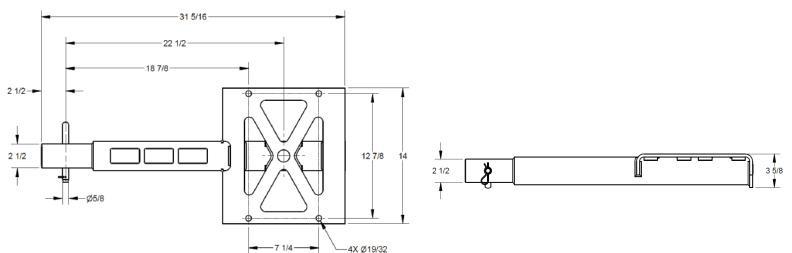


Model 3CP2S-HM*

Synthetic Rope Assemblies—sold separately

Samson Synthetic rope assemblies are for use with Thern Liberty Capstan series winches only. For additional rope assemblies, contact the factory.

| | | - |
|-------------------------------|------|--|
| Rope Diameter (in) (mm) | | Rope Lengths Available |
| 1/2 | 12.7 | 300 ft. (91.4 m.), 600 ft. (182.9 m.), 1200 ft. (365.8 m.) |
| 5/8 | 15.9 | 300 ft. (91.4 m.), 600 ft. (182.9 m.), 1200 ft. (365.8 m.) |
| 3/4 | 19.1 | 300 ft. (91.4 m.), 600 ft. (182.9 m.), 1200 ft. (365.8 m.) |



NOTICE: These products are not for lifting people or things over people.

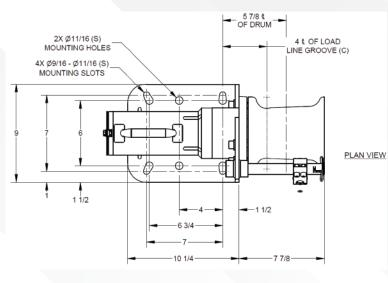
Refer to technical pages for detailed performance information.

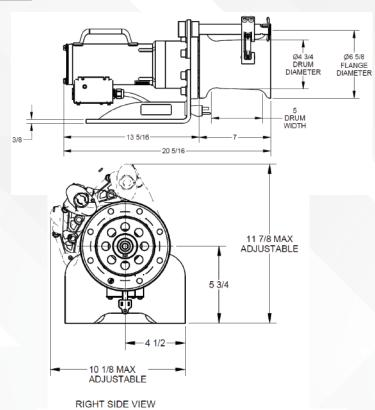
* Dimensions given in inches.

TECHNICAL DRAWINGS & SPECIFICATIONS SER **PORTABLE CAPSTAN WINCHES**

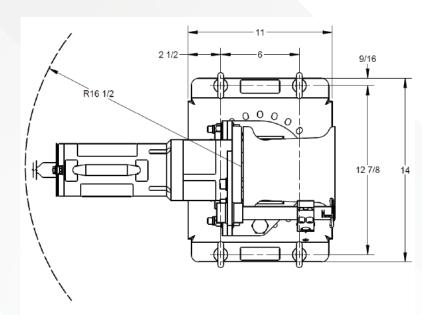
TECHNICAL DRAWINGS & SPECIFICATIONS LIBERTY® SERIES PORTABLE CAPSTAN WINCHES

Model 3CP1M-AFS*

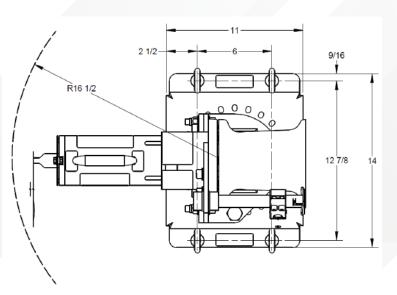




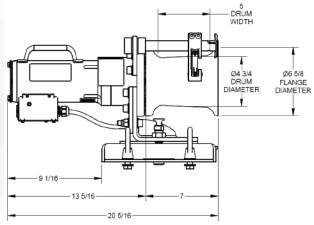
Model 3CP2S-AFS*



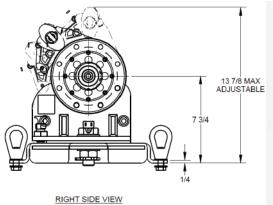
Model 3CP1S-AFS*

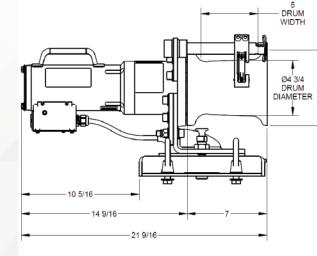


PLAN VIEW



FRONT VIEW





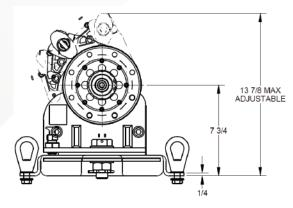
FRONT VIEW

* Dimensions given in inches.

TECHNICAL DRAWINGS & SPECIFICATIONS LIBERTY® SERIES PORTABLE CAPSTAN WINCHES

PLAN VIEW





RIGHT SIDE VIEW





Thern, Incorporated World Headquarters

5712 Industrial Park Road Winona, MN USA Toll Free: 1-800-843-7648 Phone: 1-507-454-2996 www.thern.com

Thern Europe Amersterdam Schiphol Tetra Siriusdreef 17-27, 2132 WT Hoofddorp, The Netherlands Phone: +31-546-898-380 europe@therneurope.eu