

TRANSPORTABLE DAVIT CRANE

ADMIRAL[®] 3000



(507) 454-2996

ADMIRAL® 5PT30

TRANSPORTABLE DAVIT CRANE

MAXIMUM LIFTING POWER with Portable Utility

The 5PT30 Admiral Series davit crane (up to 3,000 pounds) is Thern's largest capacity, transportable davit crane. An adjustable boom for high lifts provides almost 10 feet of reach to clear safety gates, rails, and other obstacles. Easy disassembly and reassembly with quick-release hardware and pins enhance transport to storage or other work bases. A combination of roller and needle bearings allow it to lift, lower, and rotate loads 360 degrees, easily and smoothly. A variety of base options and manual or powered operation makes it perfect for construction, manufacturing, marine, and oil and gas applications.

360° Rotation & Flexible Operation

- Tapered roller and needle bearings enhance smooth, 360-degree rotation under load for precise load placement. Integral 12-position (every 30 degrees) boom rotation lock facilitates heavy lifting and stabilizes unloading
- Rotation handle design does not interfere with boom angle adjustment for easier operation
- Davit boom, supported by integral screw jack or boom brace, telescopes to five different lengths to accommodate a variety of applications
- Choose from manual, drill-drive, or powered winch (electric, pneumatic, or hydraulic motors) operation to accommodate a variety of loads and speeds. DC motors and various voltage AC motors, including three-phase, are available

Durable Construction & Finish

- Heavy-duty, welded structural steel pipe and tubing limit deflection and meet ASTM standards
- Red-enamel finish, mast cap and stainless-steel fasteners resist the elements and harsh environments for long service life
- Galvanized and epoxy finishes are available

Product Shown: 5PT30J-M1

Transportable

• Disassemble and reassemble using quick-release, clevis-style pins for transport to storage or bases at other work sites—no tools required. Transport requires two people

Flexible Configurations

• A variety of base and mounting options, including pedestal-, flush-, and wall-mount, help meet multiple lifting needs

STANDARD CONFIGURATIONS

IMPERIAL/METRIC Series 5PT30J-M1 Enamel crane and ratchet jack w 5PT30JG-M1 Galvanized crane and ratchet jac Galvanized crane and ratchet jac 5PT30JG-M1X hand winch 5PT30J-E2 Enamel crane and ratchet jack w 5PT30JG-E2 Galvanized crane and ratchet jac 5PT30J-M1 Enamel crane and ratchet jack w 5PT30J-M2 Enamel crane and ratchet jack w Gray-epoxy crane and ratchet jac 5PT30JX-M1X hand winch 5PT30JX-E2X Gray-epoxy crane and ratchet jac



NOTICE: These products are not for lifing people or things over people.



Description	Up To Capacity
with M452B-K spur gear hand winch	3,000 lbs / 1,360 kg
ck with M452B-K spur gear hand winch	3,000 lbs / 1,360 kg
ck with gray-epoxy M452BEGRA-K spur gear	3,000 lbs / 1,360 kg
with 3WG4B-K electric winch	3,000 lbs / 1,360 kg
ck with 3WG4B-K electric winch	3,000 lbs / 1,360 kg
with M452B-K spur gear hand winch	3,000 lbs / 1,360 kg
with 2W40V-BMT4P-K worm gear hand winch	3,000 lbs / 1,360 kg
ck with gray-epoxy M452BEGRA-K spur gear	3,000 lbs / 1,360 kg
ck with gray-epoxy 3WG4B-KX electric winch	3,000 lbs / 1,360 kg

Refer to technical pages for detailed performance information.

TECHNICAL DRAWINGS & SPECIFICATIONS ADMIRAL® 3000 TRANSPORTABLE DAVIT CRANE

CONFIGURATIONS

Model	Description	Approx.	Ship Wt.
		(lb)	(kg)
Popular Config	jurations		
5PT30J-M1	up to 3,000 lb capacity with M452PB-K spur gear hand winch and ratchet jack—enamel crane	719	326
5PT30JG-M1	up to 3,000 lb capacity with M452B-K spur gear hand winch and ratchet jack—galvanized crane	719	326
5PT30JG-M1X	up to 3,000 lb capacity with M452BEGRA-K spur gear hand winch (epoxy) gray—galvanized ratchet jack and crane	719	326
5PT30J-E2	up to 3,000 lb capacity with 3WG4B-K electric winch and ratchet jack—enamel crane	816	370
5PT30JG-E2	up to 3,000 lb capacity with 3WG4B-K electric winch—galvanized ratchet jack and crane	816	370
Crane Only			
5PT30	up to 3,000 lb—boom brace—enamel finish	563	255
5PT30G	up to 3,000 lb—boom brace—galvanized finish	563	255
5PT30X	up to 3,000 lb—boom brace—gray-epoxy finish	563	255
5PT30J	up to 3,000 lb—adjustable ratchet-jack—enamel finish	628	285
5PT30JG	up to 3,000 lb—adjustable ratchet-jack—galvanized finish	628	285
5PT30JX	up to 3,000 lb—adjustable ratchet-jack—gray-epoxy finish	623	283
Winch Only			
M1	M452B-K—spur gear hand winch only—enamel finish	91	41
MIX	M452BEGRA-K—spur gear hand winch only—gray-epoxy finish	91	41
M2	2W40V-BMT4P-K worm gear hand winch—powder-coat finish	141	64
M2X	2W40V-BMT4XP-K worm gear hand winch—gray-epoxy finish	141	64
E2	3WG4B-K electric winch—115/1/60 VAC with 6 ft pendant control—enamel finish	188	85
E2X	3WG4B-KX electric winch—115/1/60 VAC with 6 ft pendant control—gray-epoxy finish	188	85

Independent Bases—sold separately

Pedestal, socket (flush-mount), or wall-mount style.

IMPORTANT: Base installation is the purchaser's responsibility. Thern recommends consulting a civil engineer or other qualified professional. Contact Thern for installation guidelines.



Finishes	MODELS						
FILISHES	Pedestal	Flush	Wall				
Red Enamel	5BP30	5BF30	5BW30				
Galvanized	5BP30G	5BF30G	5BW30G				
Epoxy Paint	5BP30X	5BF30X	5BW30X				
Approximate Ship Weight	180 lbs (82 kg)	160 lbs (73 kg)	155 lbs (71kg)				

Please contact Thern or nearest Thern Distributor for firm, fixed price and delivery.

Wire Rope Assemblies—sold separately

Galvanized or stainless steel wire rope assemblies with swivel hook on one end and unfinished on the other end.

\\/ira	Done	Galvanized Aircraft Cable	304 Stainless Steel Wire Rope
Wire Rope Length		3/8" Dia. (9.5 mm)	3/8" Dia. (9.5 mm)
(ft)	(m)	Model No.	Model No.
28	8.5	WA38-28DS	WS38-28DS
36	10.9	WA38-36DS	WS38-36DS
45	13.7	WA38-45DS	WS38-45DS
60	18.2	WA38-60DS	WS38-60DS
75	22.8	WA38-75DS	WS38-75DS

PERFORMANCE

Admiral 3000 5PT30 Series Lift Below Floor¹ Level

	1.10.5	. .			_		2				c·		
					Rope neter		Rope igth			inch Cor kimum V	2		
Minim	um (C5)	Maxim	um (C1)					Ν	11	N	И2 E2		2
(ft)	(m)	(ft)	(m)	(in)	(mm)	(ft)	(m)	(lbs)	(kg)	(lbs)	(kg)	(lbs)	(kg)
-4	-1.2	2	0.6	3/8"	10	28	8.5	3,000	1,360	3,000	1,360	3,000	1,360
4	1.2	10	3.0	3/8"	10	36	10.9	3,000	1,360	3,000	1,360	3,000	1,360
13	3.9	19	5.7	3/8"	10	45	13.7	3,000	1,360	3,000	1,360	3,000	1,360
28	8.5	34	10.3	3/8"	10	60	18.2	3,000	1,360	3,000	1,360	3,000	1,360
43	13.1	49	14.9	3/8"	10	75	22.8	3,000	1,360	3,000	1,360	3,000	1,360
58	17.6	64	19.5	3/8"	10	90	27.4	-	-	2,700	1,224	2,700	1,224
88	26.8	94	28.6	3/8"	10	120	36.5	_	_	2,500	1,134	2,500	1,134
118	35.9	124	37.7	3/8"	10	150	45.7	_	_	-	_	-	-
168	51.2	174	53.0	3/8"	10	200	60.9	-	_	-	_	_	-

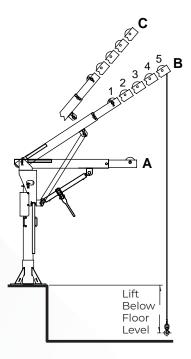
¹Performance characteristics are for standard products. Non-standard products may vary from the original design. Contact Thern, Inc. for this information. ²Lift below floor level varies depending on boom position and base configuration. For longer lifts, please contact factory.

Winch Configurations



Admiral 3000 Performance Ratings

Boom	Load I	Rating
Position	(lb)	(kg)
A-1	3,000	1,360
A-2	3,000	1,360
A-3	3,000	1,360
A-4	2,700	1,224
A-5	2,400	1,088
B-1	3,000	1,360
B-2	3,000	1,360
B-3	3,000	1,360
B-4	2,700	1,224
B-5	2,400	1,088
C-1	3,000	1,360
C-2	3,000	1,360
C-3	3,000	1,360
C-4	2,700	1,224
C-5	2 400	1.088





Admiral 3000 Pedestal Base Hook Height and Reach

Boom Position	Hook Reach		Hook	Height
	(in)	(mm)	(in)	(mm)
A-1*	72	1,829	66	1,677
A-2*	82	2,083	66	1,677
A-3*	92	2,337	66	1,677
A-4*	102	2,591	66	1,677
A-5*	112	2,845	66	1,677
B-1 (fixed)	60	1,524	106	2,693
B-2 (fixed)	69	1,753	112	2,845
B-3 (fixed)	77	1,956	117	2,972
B-4 (fixed)	85	2,159	123	3,125
B-5 (fixed)	94	2,388	128	3,252
C-1*	46	1,169	122	3,099
C-2*	53	1,347	130	3,302
C-3*	59	1,499	137	3,480
C-4*	66	1,677	145	3,683
C-5*	72	1,829	153	3,887

* Boom position requires purchasing the screw jack.

Dimensions are for reference only and subject to change without notice.

Admiral 3000 Pedestal Base

5BP30G 5BP30 5BP30X

50 180 in 4,572 mm **Pedestal Base** 168 in 4.267 mm 24.0 in 156 in 610 mm 3,962 mm 144 in 3,658 mm 20.5 in Winch 521 mm Mounting 132 in Location for 3,353 mm 7.5 in Dia. E2 Models (191 mm) – 120 in 3,048 mm 108 in 2,743 mm 174 in 20.5 in 24.0 in 96 in 4,420 mm 521 mm 610 mm Hook 2,438 mm Height 84 in Above ,134 mm Winch Floor Mounting 72 in - 4x 1.4 in (35 mm) Dia. Hole Location for M1 Models), C 1,829 mm 8 3,000 3,000 3,000 2,700 2,400 60 in 1.524 mm lbs lbs lbs lbs lbs M 1,361 1,361 1,361 1,225 1,089 48 in ka ka ka ka ka 1,219 mm 16.8 in 36 in 425 mm 914 mm 55 in 1,397 mm 24 in 610 mm 6.63 in OD → .8 in 1 168 mm 12 in 19 mm 305 mm 0 12 in 24 in 36 in 48 in 60 in 72 in 84 in 96 in 108 in 120 in 305 610 914 1,219 1,524 1,829 2,134 2,438 2,743 3,048 mm – Hook Reach – MAST CENTER LINE Positions A and C require a ratchet-style screw jack.

Admiral 3000 Flush- or Wall-Mount Base **Hook Height and Reach**

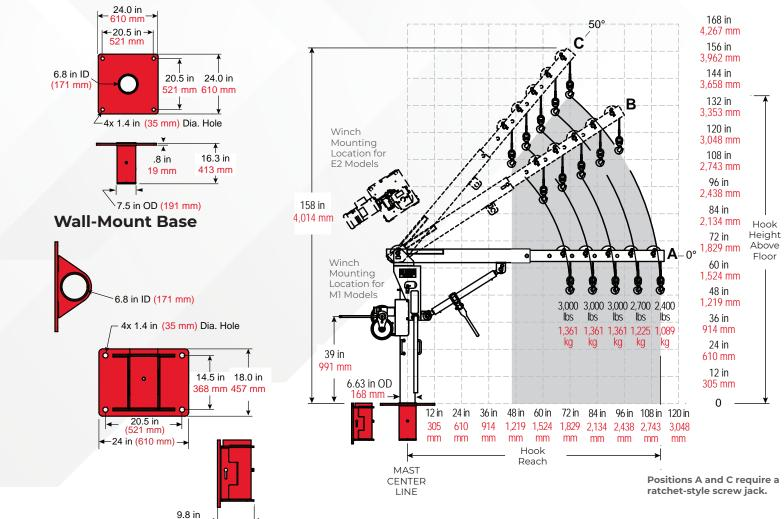
	Boom Position	Hook	Reach	Hook I	Hei
		(in)	(mm)	(in)	
	A-1*	72	1,829	50	
	A-2*	82	2,083	50	
	A-3*	92	2,337	50	
	A-4*	102	2,591	50	
	A-5*	112	2,845	50	
	B-1 (fixed)	60	1,524	90	
	B-2 (fixed)	69	1,753	96	
B-3 (fixed)		77	1,956	101	
B-4 (fixed)		85	2,159	107	
	B-5 (fixed)	94	2,388	112	
	C-1*	46	1,169	106	
	C-2*	53	1,347	114	
	C-3*	59	1,499	121	
	C-4*	66	1,677	129	
C-5*		72	1,829	137	

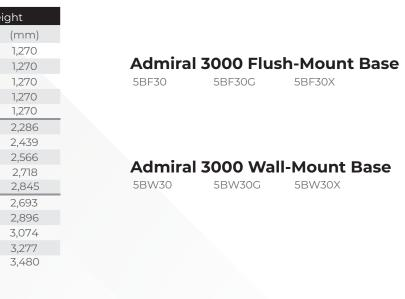
* Boom position requires purchasing the screw jack.

Flush-Mount Base

Dimensions are for reference only and subject to change without notice.

248 mm





CRANE **OPTIONS & ACCESSORIES**

Model





AN50A-5 (4) Hilti® zinc-plated steel fasteners 1/2" X 5.50" STL (5PA5, 5PF5, and 5PT5 cranes) AN50A-5S (4) Hilti® 304 stainless-steel fasteners 1/2" X 5.50" SST304 (5PA5, 5PF5, and 5PT5 cranes) AN50A-5S316 (4) Hilti® 316 stainless-steel fasteners 1/2" X 5.50" SST316 (5PA5, 5PF5, and 5PT5 cranes) AN62A-6 (4) Hilti® zinc-plated steel fasteners 5/8" X 6.00" STL (5PA10, 5PT10, 5PT20, and 5FT20 cranes) AN62A-6S (4) Hilti® 304 stainless-steel fasteners 5/8" X 6.00" SST304 (5PA10, 5PT10, 5PT20, and 5FT20 cranes) (4) Hilti® 316 stainless-steel fasteners 5/8" X 6.00" SST316 (5PA10, 5PT10, 5PT20, and AN62A-6S316 5FT20 cranes)

		Rotational Lock
	Model	Description
~	5P5LCK	For pedestal, wall, and flush-mount bases, 316 stainless steal—available for use 5PA5, 5PF5, and 5PT5





	Cable Spooler
Model	Description
RW50	316 stainless-steel reel winds up wire rope when detached from crane

		Wire Rope Keeper
Model		Description
RK19-25S	304	Stainless-steel bracket holds free end of the wire rope when detached from the

e crane RK19-25S316 316 Stainless-steel bracket holds free end of the wire rope when detached from the crane

Roller Ball Bearing for 5PT10 Series Crane

•	
	An

Model	Description	
5PT10BRG 5PT10BRG-S 5PT10BRG-S316 5PT10BRG-SS	Red electrostatic, powder-coat paint finish 304 stainless-steel, electro-polished finish for added protection against corrosion Stainless-steel, electro-polished finish for maximum protection against corrosion 304 stainless steel, for use with stainless-steel base only	

5PT10BRG-SS316 316 stainless steel, for use with stainless-steel base only



	Roller Ball Bearing for 5PT20 Series Crane	
Model	Description	
5PT20BRG	Red electrostatic, powder-coat paint finish	
5PT20BRG-S	304 stainless-steel, electro-polished finish for added protection against corrosion	
5PT20BRG-S316	Stainless-steel, electro-polished finish for maximum protection against corrosion	
5PT20BRG-SS	304 stainless steel, for use with stainless-steel base only	

304 stainless steel, for use with stainless-steel base only 316 stainless steel, for use with stainless-steel base only 5PT20BRG-SS316

		Model	
		NOTE: Limit switch win For SPF5, SPA5, SPA E2L (SPA5, SPA10) E2LX (SPA5, SPA10) E4L E4LX E4LX E4DCL E4DCLX	A10, 5PT5, 5 4WP2V-K
		For 5FT20 Series C E2L E2LX E4L E4LX E4DCL E4DCL E4DCLX	Frane Only 4WP2-KL 4WP2EGI 4771-KL e 4771EGRA E4DCL 47 4771DCEC
		For 5PT30, 5FT25, 5 E2L E2LX E2TL	5 FT40 Seri 3WG4B-k 3WG4BE0 3WG4BM (Unavaila
		E2TLX	3WG4MT
	DEWALT	Model	
		ED330-DW11	120 VAC, cranes co
		ED300-DW06	Cordless hand wir
		ED400-DW09	Heavy-du the M2 h





ne



Model	
5BE5-15 5BE10-15 5BE20-15	Available on 304 & 316 sta
	5BE5-15

Limit Switch Ready Winch Options

Description

quires purchase of Limit Switch and Headache Ball (sold separately)

5PTI0, 5PT20 Series Cranes (sold separately)

KL electric winch – 115/1/60 VAC with 6 ft pendant control – enamel GRA-KL electric winch – 115/1/60 VAC with 6 ft pendant control – epoxy gray electric winch – 115/1/60 VAC with 6 ft pendant control – enamel RA-KL electric winch – 115/1/60 VAC with 6 ft pendant control – epoxy gray KL electric winch – 12 volt DC with 10 ft pendant control – enamel EGRA-KL electric winch – 12 volt DC with 10 ft pendant control – epoxy gray

(sold separately)

L electric winch – 115/1/60 VAC with 6 ft pendant control – enamel GRA-KL electric winch – 115/1/60 VAC with 6 ft pendant control – epoxy gray electric winch – 115/1/60 VAC with 6 ft pendant control – enamel finish RA-KL electric winch – 115/1/60 VAC with 6 ft pendant control – gray-epoxy finish 771DC-KL electric winch – 12 volt DC with 10 ft pendant control – enamel finish EGRA-KL electric winch – 12 volt DC with 10 ft pendant control – gray-epoxy finish

ies Crane Only (sold separately)

-KL electric winch - 115/1/160 VAC with 6 ft pendant control – enamel finish EGRA-KL electric winch - 115/1/160 VAC with 6 ft pendant control – epoxy gray finish MT-K electric winch - 115/1/160 VAC with 6 ft pendant control – enamel finish able for use with 5FT40)

TX-KL electric winch - 115/1/160 VAC with 6 ft pendant control – epoxy gray finish

Drill Drive Kit

Description

, 11-amp, 330 rpm drill motor to power drive the hand winch. Only available for configured with the M2 winch option. Includes 1-1/8" hex drive socket

s drill kit. 60 V brushless motor, 300 rpm drill motor to power drive the M2 inch option. Includes 1-1/8" hex drive socket

luty cordless drill kit, 60 V brushless motor, 400 rpm drill motor to power drive hand winch option. Includes 1-1/8" hex drive socket

Headache Ball

Description

Red enamel painted 10 lb fits 1/8" to 1/4" rope

- Red enamel painted 10 lb fits 1/4" to 3/8" rope
- Stainless-steel 10 lb fits 1/8" to 1/4" rope
- Stainless-steel 10 lb fits 1/4" to 3/8" rope
- Stainless-steel 10 lb fits 7/16" to 1/2" rope

Base Extension

Description

n 5PF5, 5PT5, 5PT10, and 5PT20 with powder-coat, galvanized, tainless-steel, and epoxy finishes







Thern, Incorporated World Headquarters 5712 Industrial Park Road Winona, MN USA Toll Free: 1-800-843-7648 Phone: 1-507-454-2996 www.thern.com

Thern Europe Bedrijvenpark Twente 454e 7602 KM Almelo The Netherlands Phone: +31-546-898-380 europe@thern.com